Modular Log Homes

Floor Plans | Pricing | Options

Hill View Mini Barns, LLC is an authorized dealer of Cozy Cabins LLC, where one of the primary goals is building homes with top quality workmanship. These homes come to life in a Lancaster County, Pennsylvania facility, where strong work ethics and good craftsmanship are still handed down from one generation to another.

Our team is committed to building your home your way. The style, size, and features are for you to choose; but if you prefer it quick and easy, just choose one of our well-designed floor plans that best fits your lifestyle. If you want to put your own personal touch into your layout, you have the freedom to customize one of our floor plans, or even design your own from scratch! Just show us what you want and our design team will create accurate scale drawings from your ideas.

And to top it off: All our homes are modular construction, meaning they are pre-built and delivered to your job site in sections, already 75%–90% complete, allowing you to move in much more quickly and with fewer headaches. Another benefit is the fact that your home is constructed under a roof in a controlled environment so no rain or snow can cause mold issues later. It's efficient too, with less wasted building materials than traditional construction. Your 21st century modular log home is something for you and the next generations to be proud of. Let's do this together!

Hill View Mini Barns, LLC



phone: 207-269-2800

email: sales@hillviewminibarns.com





Main Shell

- o Floor constructed of 2x10 joists spaced at 16" o/c with 3/4" OSB tongue & groove sub-floor
- o Walls constructed of 2x6 studs spaced at 16" o/c with 7/16" OSB wall sheathing and Tyvek® house wrap
- o Roof constructed of engineered trusses spaced at 24" o/c with 5/8" OSB sheathing
- o GAF® lifetime architectural shingles over synthetic roof underlayment w/ ice & water shield at eaves
- o Porch finished with 1" composite decking and metal railings (log railings optional)
- o Exterior log siding is 2x8 tongue and groove white pine, with 5-year urethane applied
- o Provia® insulated vinyl windows double-hung/tilt with max efficiency triple pane Low-E/Argon
- o Storm door for single entry doors not covered by porch
- o Porch steps, plus 4x6 landing w/steps & railings at all other entries (except patio doors)

Insulation

- o Walls: R21 fiberglass insulation
- o Ceiling: R49 cellulose (closed cell spray foam + fiberglass for Mtnr. Deluxe & Chalet vaulted areas R52)
- o Vaulted ceilings in Alpine homes insulated with R48 closed-cell spray foam
- o Foundation: R14 closed cell spray foam, 2" thick on interior (Plus mileage fee, TBD per site location)

Interior

- o Fusion Vinyl Plank flooring. Color choices: Hemlock or Hickory (sheet vinyl at bathrooms, mud rooms)
- o Walls & ceilings finished in 3/4" tongue & groove knotty-pine boards with 2-coat clear finish
- o Knotty-pine solid wood interior doors (v-groove arch top) with Schlage® lever latches
- o Wood closet shelving adjustable height

Kitchen

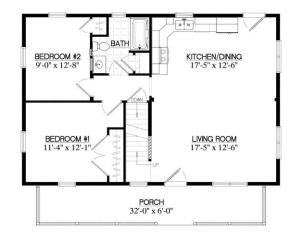
- o Solid pine cabinetry with full-extension, soft-close doors & drawers (lazy susan in all angled corner cabinets)
- o Wilsonart® laminate counter tops with decorative edge profiles (color & profile of your choice)
- o Under-mount double-bowl stainless sink and Moen® faucet with pull-down sprayer
- o Over-range microwave with thru-wall exhaust
- o Counter receptacles [GFCI protected]
- o Range electrical consists of (1) 240v & (1) 120v receptacle to power an elect. range or controls on a gas model
- o Icemaker water supply for fridge and dedicated fridge receptacle

Bathrooms

- o All plumbing fixtures (Moen® brand) are installed as dictated by floor plan, including faucets & shower heads
- o Tubs and showers are 1-piece fiberglass units Biscuit color
- o Solid pine vanity cabinetry with cultured marble 1-piece top/sink Biscuit color, swirled design
- o Rheem® water heater installed where shown on floor plan (all std. layouts without interior basement access)
- o Exhaust fan/light combination in ceiling, light over sink, and 20 amp GFCI receptacle at sink
- o Medicine cabinet at sink, plus amenities such as: toilet paper holder, hand towel ring, towel bar and robe hook

Electrical

- o 200 amp Leviton panel box with breakers and surge protector installed (2 conduits through floor)
- o Ceiling fans with lights in living room and bedrooms (includes fan speed control)
- o Outside light on porch and at each additional exterior door
- o Exterior receptacle on front and back of home, and at each side door
- o Tamper-resistant receptacles spaced around rooms (less than 12' apart)
- o Smoke/CO alarm in hallway & loft areas and a smoke alarm in each bedroom all hard-wired together
- o LED lighting indoor and outdoor

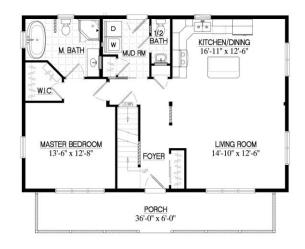


26x36 \$**242,450** 26MR1302 936 sq.ft. +504 u/f

28x36 \$262,230 28MR1302 1,008 sq.ft. +576 u/f

26' wide plan shown - for other widths see an associate

*includes: set-up, crane charges, & taxes



26x40 \$279,730 26MR1303 1,040 sq.ft. +560 u/f 28x40 \$299,340 28MR1303 1,120 sq.ft. +640 u/f 30x40 \$317,330 30MR1303 1,200 sq.ft. +720 u/f

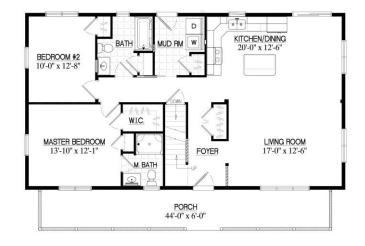
26' wide plan shown - for other widths see an associate

*includes: set-up, crane charges, & taxes



26x44	\$281,630
26MR1304	1,144 sq.ft. +616 u/f
28x44	\$301,350
28MR1304	1,232 sq.ft. +704 u/f
30x44	\$316,540
30MR1304	1,320 sq.ft. +792 u/f

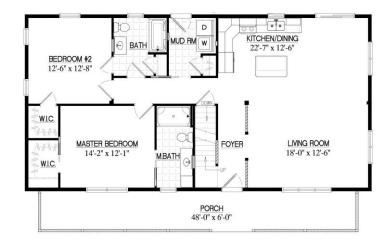
26' wide plan shown - for other widths see an associate



26x48	\$308,140
26MR1305	1,248 sq.ft. +672 u/f
28x48	\$328,410
28MR1305	1,344 sq.ft. +768 u/f
30x48	\$346,190
30MR1305	1,440 sq.ft. +864 u/f

26' wide plan shown - for other widths see an associate

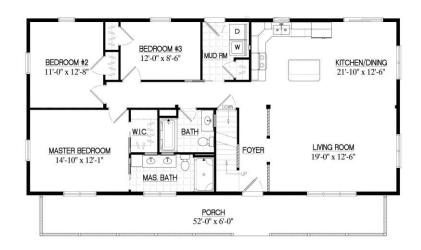
*includes: set-up, crane charges, & taxes



26x52	\$320,040
26MR1306	1,352 sq.ft. +728 u/f
28x52	\$342,830
28MR1306	1,456 sq.ft. +832 u/f
30x52	\$362,600
30MR1306	1,560 sq.ft. +936 u/f

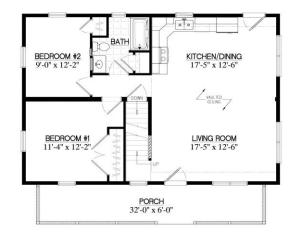
26' wide plan shown - for other widths see an associate

*includes: set-up, crane charges, & taxes



\$336,080
1,456 sq.ft. +784 u/f
\$357,900
1,568 sq.ft. +896 u/f
\$377,820
.,680 sq.ft. +1,008 u/f

 $26'\,wide\,plan\,shown-for\,other\,widths\,see\,an\,associate$

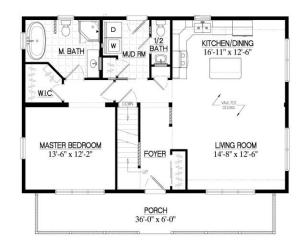


26x36 \$289,920 26MD1402 1,029 sq.ft. +141u/f

28x36 \$**310,210** 28MD1402 1,107 sq.ft. +162u/f

26' wide plan shown - for other widths see an associate

*includes: set-up, crane charges, & taxes



26x40 \$334,230 26MD1403 1,141 sq.ft. +200u/f 28x40 \$353,120 28MD1403 1,226 sq.ft. +232u/f 30x40 \$373,390 30MD1403 1,319 sq.ft. +261u/f

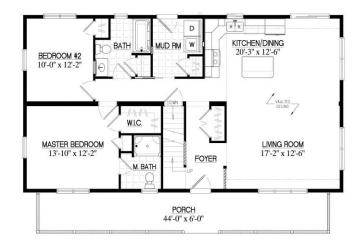
26' wide plan shown - for other widths see an associate

*includes: set-up, crane charges, & taxes



26x44	\$337,470
26MD1404	1,284 sq.ft. +217 u/f
28x44	\$357,190
28MD1404	1,381 sq.ft. +248 u/f
30x44	\$376,110
30MD1404	1,459 sq.ft. +308 u/f

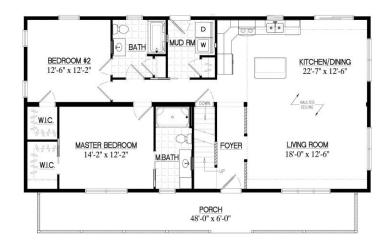
 26^\prime wide plan shown - for other widths see an associate



26x48	\$367,940
26MD1405	1,368 sq.ft. +294 u/f
28x48	\$386,410
28MD1405	1,446 sq.ft. +358 u/f
30x48	\$420,000

26' wide plan shown - for other widths see an associate

*includes: set-up, crane charges, & taxes



26x52	\$380,480
26MD1406	1,448 sq.ft. +357 u/f
28x52	\$403,400
28MD1406	1,558 sq.ft. +408 u/f
30x52	\$426,760
30MD1406	1,675 sq.ft. +459 u/f

26' wide plan shown - for other widths see an associate

*includes: set-up, crane charges, & taxes



26x56	\$400,680
26MD1409	1,635 sq.ft. +322 u/f
28x56	\$422,620
28MD1409	1,758 sq.ft. +368 u/f
30x56	\$446,430
30MD1409	1,894 sq.ft. +414 u/f

 26^\prime wide plan shown - for other widths see an associate

Chalet 2024



26x30 \$2**70,110** 26CH1601 866 sq.ft. +130 u/f

28x30 \$**291,100** 28CH1601 931 sq.ft. +149 u/f

26' wide plan shown - for other widths see an associate

*includes: set-up, crane charges, & taxes



26x36 \$**296,590** 26CH1602 1,031 sq.ft. +204 u/f

28x36 \$319,000 28CH1602 1,109 sq.ft. +234 u/f

26' wide plan shown - for other widths see an associate

*includes: set-up, crane charges, & taxes



26x42	\$319,970
26CH1603	1,185 sq.ft. +249 u/f
28x42	\$340,310
28CH1603	1,275 sq.ft. +285 u/f
30x42 30CH1603	\$362,600 1,372 sq.ft. +320 u/f

26' wide plan shown - for other widths see an associate

Chalet 2024



26x48	\$359,410
26CH1605	1,412 sq.ft. +266 u/f
28x48	\$378,500
28CH1605	1,518 sq.ft. +304 u/f
30x48	\$402,460
30CH1605	1,636 sq.ft. +342 u/f

26' wide plan shown - for other widths see an associate

*includes: set-up, crane charges, & taxes



26x52	\$380,000
26CH1606	1,538 sq.ft.
	+325 u/f
28x52	\$399,030
28CH1606	1,654 sq.ft.
	+371 u/f
30x52	\$423,530
30CH1606	1,783 sq.ft.
	+418 u/f

26' wide plan shown - for other widths see an associate

*includes: set-up, crane charges, & taxes



26x56	\$399,760
26CH1607	1,644 sq.ft. +287 u/f
28x56	\$422,590
28CH1607	1,768 sq.ft. +328 u/f
30x56	\$447,240
30CH1607	1,905 sq.ft. +369 u/f

 $26'\,wide\,plan\,shown-for\,other\,widths\,see\,an\,associate$

Alpine 2024



26x44	\$293,070
26AP1702	1,144 sq.ft.
28x44	\$309,750
28AP1702	1,232 sq.ft.
30x44	\$326,600
30AP1702	1,320 sq.ft.

26' wide plan shown - for other widths see an associate

*includes: set-up, crane charges, & taxes



26x48 26AP1703	\$313,250 1,248 sq.ft.
28x48	\$328,390
28AP1703	1,344 sq.ft.
30x48	\$345,240
30AP1703	1,440 sq.ft.

26' wide plan shown - for other widths see an associate

*includes: set-up, crane charges, & taxes



26x48	\$335,970
26AP1705	1,344 sq.ft.
28x48	\$353,940
28AP1705	1,448 sq.ft.
30x48	\$371,650
30AP1705	1,552 sq.ft.

26' wide plan shown - for other widths see an associate

Alpine 2024



26x52	\$329,130
26AP1706	1,352 sq.ft.
28x52	\$346,010
28AP1706	1,456 sq.ft.
30x52	\$362,950
30AP1706	1,560 sq.ft.

26' wide plan shown - for other widths see an associate

*includes: set-up, crane charges, & taxes



26x56	\$344,500
26AP1708	1,456 sq.ft.
28x56	\$359,740
28AP1708	1,568 sq.ft.
30x56	\$378,610
30AP1708	1,680 sq.ft.

26' wide plan shown - for other widths see an associate

*includes: set-up, crane charges, & taxes

OFFICE/BED #3 9'-2" x 12'-8" BATH	KITCHEN/DINING RM 22:-10" x 12'-2"	LIN. O M. BATH
BEDROOM #2 12'-11" x 12'-1"	LINING ROOM 22'-10" x 12'-10"	MASTER BEDROOM 14'-6" x 12'-8"
	PORCH 24'-1" x 8'-0"	

26x56	\$344,830
26AP1709	1,456 sq.ft.
28x56	\$361,580
28AP1709	1,568 sq.ft.
30x56	\$379,080
30AP1709	1,680 sq.ft.

 $26'\,wide\,plan\,shown-for\,other\,widths\,see\,an\,associate$

Musketeer 2024



24x30	\$184,790
24MK1501	720 sq.ft.
26x30	\$188,810
26MK1501	780 sq.ft.
28x30	\$203,560
28MK1501	840 sq.ft.

24' wide plan shown - for other widths see an associate

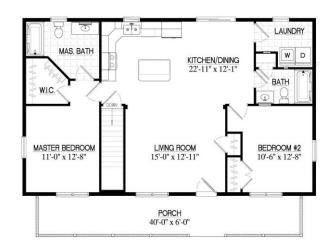
*includes: set-up, crane charges, & taxes



24x36	\$210,270
24MK1502	864 sq.ft.
26x36	\$216,270
26MK1502	936 sq.ft.
28x36	\$230,180
28MK1502	1,008 sq.ft.

24' wide plan shown - for other widths see an associate

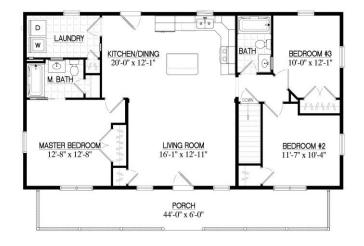
*includes: set-up, crane charges, & taxes



26x44	\$251,380
26MK1504	1,144 sq.ft.
28x44	\$265,120
28MK1504	1,232 sq.ft.
30x44	\$282,230
30MK1504	1,320 sq.ft.

 26^\prime wide plan shown - for other widths see an associate

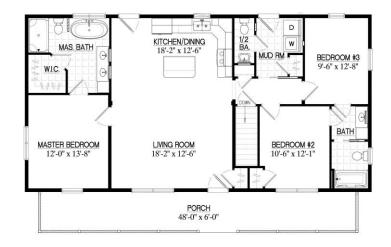
Musketeer 2024



26x48 26MK1505	\$274,700 1,248 sq.ft.
28x48	\$290,570
28MK1505	1,344 sq.ft.
30x48	\$305,730
30MK1505	1,440 sq.ft.

26' wide plan shown - for other widths see an associate

*includes: set-up, crane charges, & taxes



26x52	\$310,800
26MK1507	1,352 sq.ft.
28x52	\$321,750
28MK1507	1,456 sq.ft.
30x52	\$336,530
30MK1507	1,560 sq.ft.

26' wide plan shown - for other widths see an associate

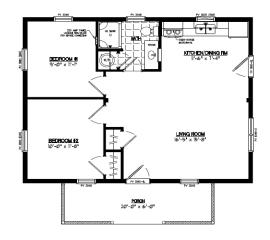
*includes: set-up, crane charges, & taxes

BEDROOM #2 12'-6" x 12'-8"	D W MUD RM	KITCHEN/DINING 22'-5" x 12'-6"
WIC. WIC. MASTER BEDROOM 13'-8" x 12'-1"	OFFICE/BEDRM#3	LIVING ROOM 18'-8" x 12'-6"
	PORCH 52'-0" x 6'-0"	

26x56	\$306,030
26MK1508	1,456 sq.ft.
28x56	\$321,250
28MK1508	1,568 sq.ft.
30x56	\$337,420
30MK1508	1,680 sq.ft.

 26^\prime wide plan shown - for other widths see an associate

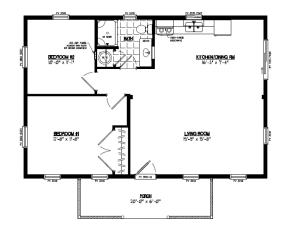
Pioneer 2024



24x30	\$183,260
24PR1201	720 sq.ft.
26x30	\$187,770
26PR1201	780 sq.ft.
28x30	\$201,930
28PR1201	840 sq.ft.

24' wide plan shown - for other widths see an associate

*includes: set-up, crane charges & taxes



24x36	\$191,850
24PR1202	864 sq.ft.
26x36	\$197,410
26PR1202	936 sq.ft.
28x36	\$211,160
28PR1202	1,008 sq.ft.

24' wide plan shown - for other widths see an associate

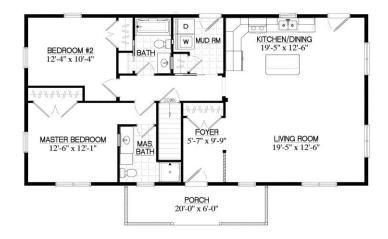
*includes: set-up, crane charges & taxes



26x42	\$241,220
26PR1204	1,092 sq.ft.
28x42	\$256,020
28PR1204	1,176 sq.ft.
30x42	\$271,410
30PR1204	1,260 sq.ft.

26' wide plan shown - for other widths see an associate

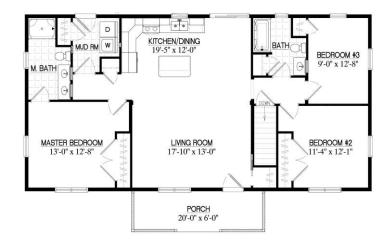
Pioneer 2024



26x48	\$282,520
26PR1206	1,248 sq.ft.
28x48	\$299,070
28PR1206	1,344 sq.ft.
30x48	\$312,830
30PR1206	1,440 sq.ft.

26' wide plan shown - for other widths see an associate

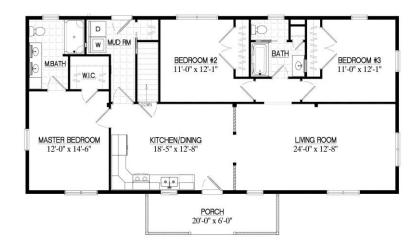
*includes: set-up, crane charges, & taxes



26x52	\$287,830
26PR1207	1,352 sq.ft.
28x52	\$303,100
28PR1207	1,456 sq.ft.
30x52	\$320,280
30PR1207	1,560 sq.ft.

26' wide plan shown - for other widths see an associate

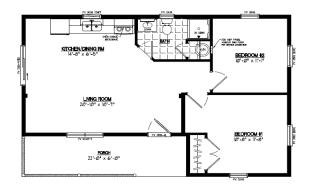
*includes: set-up, crane charges, & taxes



26x56	\$295,490
26PR1208	1,456 sq.ft.
28x56	\$307,690
28PR1208	1,568 sq.ft.
30x56	\$322,910
30PR1208	1,680 sq.ft.

 26^\prime wide plan shown - for other widths see an associate

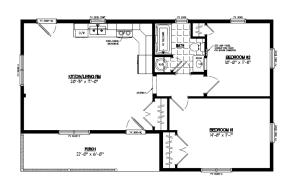
Frontier 2024



24x36	\$173,030
24FR601	732 sq.ft.
26x36	\$177,380
26FR601	804 sq.ft.
28x36	\$190,250
28FR601	876 sq.ft.

24' wide plan shown - for other widths see an associate

*includes: set-up, crane charges & taxes



24x40	\$202,530
24FR602	828 sq.ft.
26x40	\$207,800
26FR602	908 sq.ft.
28x40	\$221,010
28FR602	988 sq.ft.

 $24'\,wide\,plan\,shown-for\,other\,widths\,see\,an\,associate$

*includes: set-up, crane charges & taxes



24x44 24FR604	\$227,760 924 sq.ft.
26x44	\$234,060
26FR604	1,012 sq.ft.
28x44	\$248,070
28FR604	1,100 sq.ft.

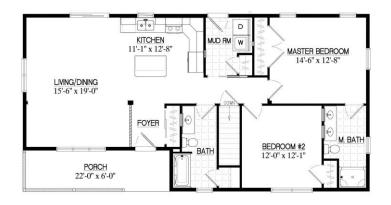
Frontier 2024



26x48 26FR605	\$240,250 1,116 sq.ft.
28x48	\$254,030
28FR605	1,212 sq.ft.
30x48	\$266,200
30fr605	1,308 sq.ft.

26' wide plan shown - for other widths see an associate

*includes: set-up, crane charges, & taxes



\$266,980 1,220 sq.ft.
\$281,120 1,324 sq.ft.
\$298,560 1,428 sq.ft.

26' wide plan shown - for other widths see an associate

*includes: set-up, crane charges, & taxes



26x56	\$272,350
26FR607	1,324 sq.ft.
28x56	\$288,130
28FR607	1,436 sq.ft.
30x56	\$302,920
30FR607	1,548 sq.ft.

 $26'\,wide\,plan\,shown-for\,other\,widths\,see\,an\,associate$

Settler 2024



24x30 24SR401	\$182,650 720 sq.ft.
26x30	\$186,800
26SR401	780 sq.ft.
28x30	\$202,460
28SR401	840 sq.ft.

24' wide plan shown - for other widths see an associate

*includes: set-up, crane charges & taxes



24x36	\$209,670
24SR402	864 sq.ft.
26x36	\$215,850
26SR402	936 sq.ft.
28x36	\$230,400
28SR402	1,008 sq.ft.

24' wide plan shown - for other widths see an associate

*includes: set-up, crane charges & taxes



26x42	\$244,670
26SR403	1,092 sq.ft.
28x42	\$259,580
28SR403	1,176 sq.ft.
30x42	\$277,060
30SR403	1,260 sq.ft.

26' wide plan shown - for other widths see an associate

Settler 2024



26x48	\$272,500
26SR405	1,248 sq.ft.
28x48	\$288,890
28SR405	1,344 sq.ft.
30x48	\$306,260
30SR405	1,440 sq.ft.

26' wide plan shown - for other widths see an associate

*includes: set-up, crane charges, & taxes



26x52	\$281,870
26SR406	1,352 sq.ft.
28x52	\$297,040
28SR406	1,456 sq.ft.
30x52	\$312,980
30SR406	1,560 sq.ft.

26' wide plan shown - for other widths see an associate

*includes: set-up, crane charges, & taxes



26x56	\$295,050
26SR407	1,456 sq.ft.
28x56 28SR407	\$311,810 1,568 sq.ft.
30x56	\$328,290
30SR407	1,680 sq.ft.

*incl

CERTIFICATION			
State Review Fee (for states other than: CT, DE, MD, ME, NH, NJ, NY, PA, VA, VT, WV)*	\$	2,800	
*Note: Most Northeastern states are a possibility for certification			
Certification Delete - Ranch homes (omits paperwork, inspections & state labels)	-	\$2,660	
Certification Delete - Mountaineer, Mtnr.Deluxe, Chalet (omits paperwork, inspections & labels)	-	\$3,360	
EXTERIOR DOORS Doors are included as shown on floor plans - use full price for additional doors, or price difference for upg	grades		
9-lite Standard Entry Door - fiberglass door, painted, includes 9-lite glass w/ grids in glass	\$	2,305	
9-lite Entry Door with mini blinds - fiberglass door, painted, white blinds, no grids	\$	2,570	
6-panel Entry Door (no glass) - fiberglass door, painted	\$	2,065	
15-lite Entry Door (full glass) - fiberglass door, painted, grids in glass	\$	2,455	
15-lite Entry Door with mini blinds - fiberglass door, painted, white blinds, no grids	\$	2,800	
Oval Glass Entry Door - fiberglass door, painted, decorative oval glass	\$	3,015	
6-lite Signet Fir Entry Door - fiberglass door, stained, upper glass w/ dentil shelf	\$	3,365	
6-lite Signet Fir Entry Door w/ dual sidelites - fiberglass door, stained, upper glass w/ dentil shelf	\$	7,055	
12-lite Signet Cherry Entry Door - fiberglass door, stained, 3/4 decorative glass	\$	3,690	
12-lite Signet Cherry Entry Door w/ dual sidelites - fiberglass door, stained, 3/4 decorative glass	\$	7,695	
Storm Door with full-height removable glass - color matched with entry door	\$	750	
6' Sliding Patio Door w/ screen - Sandstone vinyl	\$	2,750	
6' Sliding Patio Door with mini blinds & screen - Sandstone vinyl, white blinds, no grids	\$	3,640	
Sierra Pacific 6' Sliding Patio Door - aluminum exterior / wood interior	\$	6,055	
9' Sliding Patio Door (triple) w/ screen - Sandstone vinyl	\$	3,715	
9' Sliding Patio Door (triple) with mini blinds & screen - Sandstone vinyl, white blinds, no grids	\$	5,115	
6' Single-active French Doors w/ screen - fiberglass doors, painted, grids in glass	\$	4,550	
6' Single-active French Doors with mini blinds & screen - white blinds, no grids	\$	5,250	
6' Double-active French Doors *no screen - fiberglass doors, painted, grids in glass	\$	4,550	
6' Double-active French Doors with mini blinds *no screen - white blinds, no grids	\$	5,250	
Smart Deadbolt upgrade *included with smart packages	\$	455	
WINDOWS Windows are included as shown on floor plans			
Double-hung Window - up to 30"x48" - includes shutters	\$	845	
Double-hung Window - 38"x62" egress - includes shutters	\$	1,065	
Casement Window - up to 30"x48" - includes shutters	\$	965	
Sierra Pacific Window upgrade - aluminum exterior / wood interior (price is approximate)	\$	980	p/window
Sierra Pacific Alpine Vista Glass upgrade - aluminum exterior / wood interior	\$	2,905	
Sierra Pacific Deluxe/Chalet Vista Glass upgrade - aluminum exterior / wood interior	\$	1,680	
Vista Glass Delete - Alpine (4 trapezoid windows in gable)		\$4,600	
Vista Glass Delete - Mtnr. Deluxe & Chalet (6 trapezoid windows in gable)		\$8,450	
FLOOR			
White Oak Flooring upgrade (upgrade from vinyl plank)	\$	3.50	p/sq.ft.
Stained Stair Treads upgrade (to compliment Vinyl Plank Hemlock floors)	\$	350	
Tile Flooring - See "Tile Flooring & Backsplash" section	se	e Tile sed	tion
WALLS			
Log House Corner upgrade (for realistic solid-log look)	\$	1,085	p/corner
Log Dormer Corner upgrade (for realistic solid-log look)	\$	590	p/corner
Spray foam + fiberglass wall insulation upgrade (R29)	\$	36	p/Ln.ft.
Sound Deadening Insulation in interior walls	\$	22	p/Ln.ft.
	•		

Options 2024

ROOF/CEILING			
Attic Truss upgrade - ranch homes (8' flat 1st story ceiling w/ pull-down stairs & full length attic)		varies	
Prow Roof upgrade - Mountaineer Deluxe (included on Chalet)	\$	4,690	
Snow load stage 2 (61-80 lbs. range) *incl. porch/deck sq. ft	\$	5.60	p/sq.ft.
Snow load stage 3 (81 lbs. and up - designed to local requirements) *incl. porch/deck sq. ft	\$	7.00	p/sq.ft.
DORMERS			
6' wide A-Frame Dormer (incl. window) - Mountaineer, Mtnr. Deluxe, Chalet	\$	9,085	each
8' wide A-Frame Dormer (incl. 2 windows.) - Mountaineer, Mtnr. Deluxe, Chalet		10,840	each
8' long Shed Dormer (incl. 2 windows) - Mountaineer, Mtnr. Deluxe, Chalet	\$	11,190	each
Lengthen shed dormer 1'	\$	640	p/Ln.ft.
Interior Kit for dormer in finished area - Mtnr. Deluxe, Chalet	\$	1,950	p/dormer
PORCH			
Porch Stoop - 4x6 A-frame	\$	7,750	
Porch Stoop - 4x6 Lean-to	\$	6,420	
Screened Porch upgrade (full-height screens behind std. railings - screen door priced separately)	\$	90	p/Ln.ft.
Screen Door - for screened porches	\$	555	
Additional porches, decks, enlarged porch sizes, etc. are available	pr	iced per	job
INTERIOR			
Chair Rail upgrade (vertical knotty pine to chair rail / horizontal knotty pine above)	\$	10	p/Ln.ft.
Stone Accent Wall upgrade	\$	260	p/Ln.ft.
Enlarge Interior Door to 36" wide	\$	30	each
Pocket Door upgrade (up to 32" wide)	\$	195	each
36" Pocket Door upgrade (from swinging door)	\$	225	each
Barn Door upgrade (from swinging door)	\$	225	each
Loft extension - Mtnr.Deluxe & Chalet (adds to finished area of 2nd story - 8' incl. standard)	\$	490	p/Ln.ft.
Knee Wall Door - for access behind loft knee walls	\$	420	
BATHROOM			
Fiberglass tubs/showers (already included where shown on plan) - shower door is additional (see below)			
Tub & Shower - 60"x32"	\$	2,135	
Jetted Tub & Shower - 60"x32"	\$	4,200	
Jetted Alcove Tub - 60"x36" (no shower) *includes light	\$	4,410	
Shower Stall: 32"-48" x36"	\$	1,960	
Shower Stall: 60"x36"	\$	2,100	
Neo-angle Shower Stall - 38"x38" with glass surround	\$	4,690	
Shower Doors - for fiberglass tubs/showers (obscure glass)			
36" shower (swinging door)	\$	1,120	
48" shower (swinging door)	\$	1,680	
60" shower (dual sliding doors)	\$	1,820	
60" tub & shower (dual sliding doors)	\$	1,750	
Laminate Showers (upgrades: compare to fiberglass price) - incl. barn-door style clear shower door, light			
48"x36" Laminate Shower	\$	6,790	
60"x36" Laminate Shower	\$	7,420	
72"x36" Laminate Shower	\$	7,980	
Flip-down Shower Seat - laminate showers	\$	770	
Niche - laminate showers (recessed 2-shelf cubby - in addition to std. corner shelves)	\$	385	

Options

BATHROOM (continued)			
Tile Shower - incl. clear frameless glass door & ceiling light *see color selections in "Tile Flooring & Backsplash" sect.	se	e sales a	ssoc.
Tiled Niche - tile showers (recessed cubby - in addition to std. corner shelves)	\$	665	
Freestanding Tub - 67"x34" *incl. light	\$	6,300	
Comfort Height Toilet upgrade	\$	175	
Linen Tower - 20" - 7' high x 21" deep cabinet w/ (2) doors	\$	1,455	
Linen Tower - 30" - 7' high x 21" deep cabinet w/ (4) doors	\$	1,995	
Painted Vanity Cabinetry upgrade (Black Distressed & Arctic White)	\$	265	or less
Premium Color Vanity Top upgrade - cultured marble (choice of colors)	\$	225	each
Solid Surface or Quartz Vanity Top upgrades			
30" Vanity Top upgrade - solid surface or quartz	\$	1,260	
36" Vanity Top upgrade - solid surface or quartz	\$	1,400	
48" Vanity Top upgrade - solid surface or quartz	\$	1,680	
60" Vanity Top upgrade - solid surface or quartz	\$	2,065	
LAUNDRY & PLUMBING			
Laundry Package (plumbing, dryer vent & recepts.) *already incl. if washer/dryer are shown on plan	\$	840	
Under-Floor Dryer Vent upgrade (to be used when dryer is not near exterior wall)	\$	105	
Laundry Tub - wall mounted	\$	630	
Laundry Cabinetry/Sink	•	ced per	ioh
Rough Plumbing for future 2nd story Full Bath - Mountaineer, Mtnr. Deluxe, Chalet	\$	700	J 02
Rough Plumbing for future 2nd story Half Bath - Mountaineer, Mtnr. Deluxe, Chalet	\$	560	
50 gallon water heater - includes utility light *already included if shown on floor plan	\$	2,030	
KITCHEN	*	2,030	
4'-6" Island w/ bar on one side (2 drawers, 1 pendant light, 2 rec.) *already incl. if shown on plan	\$	4,285	
5' Tiered Island - ELITE w/ elevated bar (3 drawers, dbl. trash cans, 4 pull-out shelves, 1 pendant light, 2 rec.)	\$	7,285	
Painted Kitchen Cabinetry upgrade (Black Distressed & Arctic White)	\$	1,710	approx.
Enhanced Kitchen feature package	\$	4,060	
20" pantry, appliance garage, sink tip-out trays, under-cabinet lighting	•	·	
Elite Kitchen feature package	\$	6,355	
all Enhanced features plus: staggered height cabinets, refrigerator enclosure, glass door in corner cabinet			
Enhanced Island feature package	\$	1,325	
trash can pull-out (dbl. trash cans), (4) pull-out shelves			
Elite Island feature package	\$	1,860	
all Enhanced features plus: paneled island back, decorative counter top braces			
Pantry Cabinet - 20" (7' high x 26" deep cabinet w/ 2 doors and 4 pull-out shelves)	\$	2,380	
Pantry Cabinet - 30" (7' high x 26" deep cabinet w/ 4 doors and 4 pull-out shelves)	\$	2,925	
Refrigerator Enclosure upgrade (full depth cabinet above w/ solid panels both sides of fridge)	\$	1,245	
Full-height Wall Cabinets upgrade (available only on homes w/ flat ceilings)	\$	1,960	approx.
Open Shelving - 2 levels of open kitchen shelving	\$	295	p/Ln.ft.
Range Hood (in place of microwave)		- \$285	
Chimney Range Hood (in place of microwave & over-range cabinet)		- \$185	
Microwave Drawer - to be installed in base cabinet	\$	2,730	
Solid Surface (Corian) counter top upgrade	\$	115	p/sq.ft.
Quartz (Cambria) counter top upgrade	\$	170	p/sq.ft.
Maple Butcher Block island top upgrade	\$	85	p/sq.ft.
Walnut Butcher Block island top upgrade	\$	125	p/sq.ft.
Single-bowl Kitchen Sink - large (instead of standard double-bowl)	\$	0	
Apron-front Kitchen Sink (instead of standard double-bowl)	\$	495	
Garbage Disposal - 3/4 hp.	\$	1,055	
Under-cabinet Lighting *included w/ feature packages	\$	1,015	

Options 2024

	_			
THE ELOOPING & PACKEDIACH		KSPLASH R FOOT		ORING SQ FT
TILE FLOORING & BACKSPLASH Archaeology Change Capyon (12)(24)				
Archaeology - Chaco Canyon (12x24)	\$	120	\$	20
American Estates - Saddle (6x36 planks)	\$	125	\$	25
Cavatina - Encore (12x24)	\$	120	\$	20
Classentino Marble - Palazzo White (12x24)	\$	125	\$	30
Honey Comb Hexagons (2x2 hexagons)	\$	160	\$	70
Subway Glossy - White (3x6)	\$	120	\$	35
Urban District - Garden (2x8 bricks)	\$	125	\$	35
Urban District - Midtown (2x8 bricks)	\$	125		35
Zen Flat - Bora Wilderness (pebbles)	\$	160	\$	65
Zen Flat - Tahitian Black (pebbles)	\$	160	\$	65
*Choose from the above options for shower tile - Tile showers are priced per project				
ELECTRICAL				
Whole Home Energy Monitor for panel *included. w/ smart packages	\$	595		
Dimmer switch upgrade	\$	55		
Discount for elimination of ceiling fan fixture		- \$350		
Discount for elimination of light fixture		- \$55		
Additional Receptacle in room (if more receptacles are desired than the standard room amount)	\$	65		
Receptacle on dedicated circuit	\$	280		
Floor Receptacle	\$	245		
Phone jack	\$	105		
TV jack	\$	105		
TV jack & Receptacle 5' above floor for wall-mounted TV	\$	170		
Doorbell w/ chimes (front door)	\$	210		
Additional doorbell button for secondary door	\$	70		
Smart Doorbell w/ chimes (front door) *incl. w/ some smart packages	\$	525		
Additional Porch Light (wall-mounted or hanging)	\$	385		
Porch Ceiling Light (recessed-style LED)	\$	190		
Prow Lighting (6 recessed-style LED) lights in prow roof)	\$	1,135		
Exterior Ceiling Fan (no light)	\$	545		
	\$	740		
Exterior Ceiling Fan with light				
Floodlight (2-bulb w/ motion sensor)	\$	405		
Smart Floodlight + Camera	Ą	615		
Additional exterior receptacle (pkgs. include recepts. on front & back of house & at each side door)	\$	280		
SMART HOME PACKAGES		1 600		
Smart Essentials (energy monitor in elect. panel, switches for great rm & exterior lighting, front deadbolt)	\$	1,680		
Smart Plus (energy monitor, appliance breakers, great rm/ext. lighting, smoke alarms, deadbolt & doorbell)	\$	3,360		
Smart Full Suite (energy monitor, breakers, switches & fan controls, smoke alarms, deadbolt & doorbell) HEATING & COOLING	\$	7,000		
		a calos sa		
Chimney for wood stove - 6" through-roof flue (height varies with roof type)		e sales as	SOC.	
Corner Wood Stove Prep - stone wall finish/tile floor	\$	3,850		
Linear Electric Fireplace in pine wall (visual flames, auxiliary electric heat)	\$ ¢	1,540		
Linear Electric Fireplace w/ stone wall facing (visual flames, auxiliary electric heat)	\$	3,500		£.
Electric baseboard heat *see special rates for select styles below	\$	2.80	p/sq	
Electric baseboard heat - Mountaineer Deluxe / Chalet / Alpine	\$	3.50	p/sq	
Smart Heat upgrade (1 smart thermostat in great rm, smart heat breakers) *requires whole home energy monitor	\$	1,050	p/sq	
Smart Thermostat upgrade for baseboard heat *1 already included w/ smart heat package	\$	170	p/sq	.tt.
Under-tile Floor Heat - electric		e sales as	ssoc.	
Chase openings in floor & ceiling (for future HVAC system) + cost of surrounding walls	\$	280		
Return Air Duct in interior wall (for future HVAC system)	\$	105	each	

Customer Responsibilities for Homes

"What is included in your packages?" This question is one of the most popular ones we get during daily interaction with our customers. We offer a very complete package right from the start, so the answer to that question gets quite lengthy. This includes things like: complete exterior with log siding (protected with exterior sealer), double-pane insulated vinyl windows with shutters, insulated walls and ceilings, knotty pine interior with polyurethane finish, engineered yellow pine floors, full electrical system including panel box, breakers, lights & ceiling fans, bathroom fixtures (even toilet paper & towel holders), solid pine kitchen cabinetry with dovetailed soft-close drawers, etc., etc. Even the shipping costs (within Maine), crane rental, setup costs, and taxes are <u>all included!</u> When a package is this inclusive it is sometimes easier to describe what we are <u>not</u> including.

So, what is not included? Even though we try to make a package as complete as we can, there are still a number of things you will be responsible for completing. Some of our customers choose to hire a local dependable general contractor to pull all these details together, while more adventurous folks choose to do the work themselves. See the list of your responsibilities below:

Permits

While our residential structures already include a full set of drawings that has been reviewed to ensure code compliance, the actual acquisition of a building permit and other local building requirements are your responsibility. But since the plans have already had a code review and our portion of the project will be factory-inspected, this process is typically much easier than it is for a site-built structure.

Excavation/Driveway

You will need a local excavator to level the site and dig the hole for the foundation. This same contractor typically installs a driveway & removes trees as well if needed.

Foundation

Our homes require either a crawl space foundation or full basement. Your final plans will include a foundation design with every dimension your contractor needs for construction. It can be constructed of your choice of: cinder blocks, poured concrete, precast walls, or insulated concrete forms (ICF). In addition to a perimeter wall, a row of central supports is required where the two modules come together. This is typically accomplished with steel posts, which require footings below the slab.

Well & Septic

If you do not have an existing water supply or sewer system this can be added before or after the home is installed. Remember that on-site wells and septic systems require permits and approvals from your local code/zoning authority. Most times the excavator you hire to do the grading is also able to install an on-site septic system.

Electrical Connection

A panel box will be factory-installed in your home, but you will be responsible for bringing the power to the panel box. If the panel box is installed inside the home, a conduit will be provided through the floor or exterior wall for this connection. Or, if you are putting your home on a basement, we can temporarily tuck the panel box up under the floor and your electrician can then swing it down onto your basement wall after the home is set.

Plumbing Connections

The plumbing is complete inside the home, but you will be responsible to make the final connections. All of the water lines and drains will come stubbed through the floor below each fixture. After the home is in place, you or your plumber will need to install the final drain and supply lines and connect them to your well and septic.

Floor Insulation

Our standard home packages include spray foam applied to the foundation walls on site, in which case floor insulation is unnecessary. If for some reason you prefer to have the floor insulated, that would be your responsibility after the home is set.

Steps

If your home plan includes a stairway to the basement, those steps are included in the package price. Exterior steps are also included, based on an average height of about 4' above grade. If your site requires a longer run of steps, there may be some additional cost.

Roof Gutters & Downspouts

We recommend installing roof gutters & downspouts. We do not install them to allow narrower shipping widths and to prevent gutter damage during craning of the modules. This must be done by a local contractor.

Heating System

Our packages do not include a heating system, though we do offer the option of electric baseboard heat as well as a through-the-roof wood stove chimney. Virtually any traditional heating system (including central heat & A/C or radiant floor heat) can be installed by a local contractor.

Appliances

We install all the kitchen cabinetry, counter tops, and faucets – but not the appliances (such as the range, refrigerator, and dishwasher). We find that most customers would rather choose these items themselves. The one appliance we do include is either a range hood or over-range microwave, vented to the outside.

• Furniture & Window Treatments

And then, of course, there are furniture and window treatments (curtains, blinds, etc.) which are not provided. Decorate your Cozy Cabin with your own unique touch!

If you have any questions on the above items, or you are not sure about something that is not addressed here, please do not hesitate to contact us. We have attempted to list all the most common items, but we realize every situation is different and this list may not include every aspect for your project. We would love to help you understand the process!



1310 Stage Rd (Rt. 2) Etna, ME 04434 1520 Alfred Rd (Rt. 111) Lyman, ME 04002

247 Main Rd Holden, ME 04429 242 Middle Rd (Rt. 9) Sabattus, ME 04280

158 Lewiston Rd Gray, ME 04039

Call 207-269-2800 for information

www.hillviewminibarns.com

info@hillviewminibarns.com